Let's Go Fishing Volunteer Instructions

Volunteers will be able to:

- View all open trips
- Sign up to volunteer for trips
- View all of the trips that you have volunteered for

TABLE OF CONTENTS

Page 2	Accessing the scheduling system
Page 3-4	Register your volunteer information & creating a password (1 time only)
Page 5	Login to the system
Page 6-8	Volunteer for a trip
Page 9-10	View all of your trips in either calendar mode or list mode

- Go to the Little Falls Let's Go Fishing home page – www.littlefalls.lgfws.com
- Select Volunteer/Active Volunteers

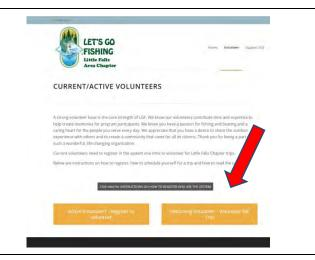


- All information about volunteering can be found here
- There is 1 link on the left side:
 - Active Volunteer? Click Here
 - o Returning Volunteer? volunteer
 - Instructions for using the scheduling system
- Click on one of the links to access the Scheduling System




Under Current/Active Volunteers

- There are 3 links on the bottom
 - Active Volunteer? Register
 - o Returning Volunteer? volunteer
 - Instructions for using the scheduling system
- Click on one of the links to access the Scheduling System



- For a 1st time user: click Register
- If you have already registered yourself and have a password: click <u>Login</u> & go to Page 5



REGISTERING VOLUNTEER INFORMATION Entering your personal information and creating a password

Step 1: Click on **Register** (near the top of the screen)



Step 2: Click on:

Volunteers

Click Here to Register



Step 3: Enter in your all of the information.

Your password must be at least 6 digits long and can be letters, numbers, and characters.

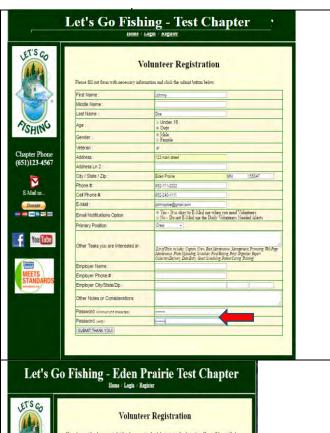
Click: Submit, Thank You!

When logging into the system:

Your username is your email address Your password is the password that you just created

You will get a confirmation page acknowledging that your volunteer registration is successful.

Click on the Click Here to continue






LOGGING INTO THE SYSTEM

Click Login

- Enter your email address
- Enter your password
- Select Volunteer
- Click Submit






A Calendar will display of all trips, both booked and open trips (for Groups to book).

If your Let's Go Fishing Chapter has more than 1 boat, the boat's calendar that is being displayed is identified by the big red arrow.

To view the other boats calendar, click where the small red arrow is.



Volunteering is easy as 1-2-3

- 1) Click on a trip that has an O (for Open) for your position
- Confirm that your position is either Captain or Crew (it will default to what you signed up for when you registered)
- 3) Click Submit


Close the confirmation window and you are ready to volunteer for another Trip

VOLUNTEERING FOR A TRIP

TO VIEW THE VOLUNTEER CALENDAR

Click on **VOLUNTEER** to view the Volunteer Calendar.

Please Note: For the general calendar, it is labeled <u>Event</u> <u>Calendar & Trip Scheduler</u> and the color of the calendar is <u>yellow</u>.



VOLUNTEER CALENDAR

Please note: the label for the Volunteer Calendar is changed to "Event Calendar & Volunteer Scheduler" and the color of the Calendar is Green.

By Each Trip (for the June 8 example) is:

9:00-FO- 4F Doug's Test 12:00-OO-3:00-OO-7F-Aprils Tes

After the 9:00 is FO. These 2 spots represent the Captain and First Mate. (**F = Filled and O = Open**)

When you see:


- OO = both captain and first mate are open
- FO = Captain is Filled & first mate position is open
- OF = Captain is open and first mate is Filled
- FF = both captain and first mate are Filled

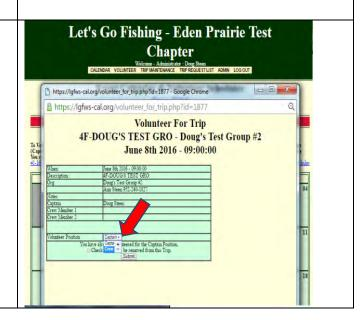
After 9:00 is 4F Doug's Test which says there are 4 spots booked on this trip and Doug's Test is the name of the group home. (Most chapters have a minimum of 6 passengers.)

To Book a trip, click on a trip that shows O (Open) for your position, either Captain or First Mate (see red arrow)

After clicking on the FO for the 9:00 trip, a pop up window displays.

Select the Crew Position for either Captain or Crew (it will default to the position that you entered when you registered your name) & Click Submit





Let's Go Fishing Volunteer Instructions

You will get a confirmation screen saying —

"You have Volunteered as the Captain for this Trip.

Click here to close"

Click the Click here to close to Close the Window

Then if you Click the Refresh button near the top of the screen, , it will change the O (for Open) to F (for Filled) for the trip that you just volunteered.

VIEWING YOUR TRIPS IN CALENDAR MODE

You can view your trips in either Calendar mode or in a list.

To view in Calendar mode:

Click on My Trips (by the red arrow) located on the right hand side just above the calendar.

Click All Trips will return you to the view showing all of the trips available.

Let's Go Fishing - Eden Prairie Test
Chapter

When you want the firm
Calendar Wollinfer Wollinfer Wollinfer Bull Formation

Event Calendar & Volunteer Wollinfer Wolling the First September 2016

To Manager for stop single flat the trip you would like to be us. Note the position and whether they are filled at out. The color is diginal for a stop single flat the trip you would like to be us. Note the position and whether they are filled at out. The color is diginal for a stop single flat the trip you would like to be us. Note the position and whether they are filled at out. The color is diginal for a stop single flat the trip you would like to be us. Note the position and whether they are filled at out. The color is diginal for a stop single flat the trip you would like to be us. Note the position and whether they are filled at out. The color is diginal for the stop single on the My Trips link.

It is filed the trip you was welched for by chicking on the My Trips link.

It is filed to be used to be

The Calendar now displays only your trips.

To see the detail of a trip, Click on that Trip which will display: 1) Group name & 2)Contact person and phone number

Event Calendar & Volunteer Scheduler

June 20.16

— 28s Teb Max day Max 2ms 2ms 2nt New Det —

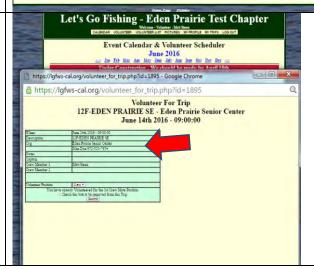
Under Construction - We should be ready by April 15th

1-16* Bass Maxter

To Underser for a ray simply find the ray we would like to be as New day position and whether they are filled are as. The case is 3 days: (Capsini-Green-Cerry) where *Te means persons i Tella, Cor means the positions and whether they are filled are as. The case is 3 days: (Capsini-Green-Cerry) where *Tella, Cor means the positions of the positions of the ray was filled are as. The case is 3 days: (Capsini-Green-Cerry) where *Tella, Cor means the positions of the ray was filled are as. The case is 3 days: (Capsini-Green-Cerry) where *Tella, Cor means of the ray was filled are as. The case is 3 days: (Capsini-Green-Cerry) where *Tella, Cor means of the ray was filled are as. The case is 3 days: (Capsini-Green-Cerry) where *Tella, Cor means of the ray was filled are as. The case is 3 days: (Capsini-Green-Cerry) where *Tella, Capsini-Green-Cerry) where *Tella, Capsini-Green-Cerry, Capsini-Green-Cer

Let's Go Fishing - Eden Prairie Test Chapter

Click the **X** in the upper right hand corner to close the popup window of the trip.



Let's Go Fishing Volunteer Instructions

To view your trips in list mode:	Let's Go Fishing - Eden Prairie Test Chapter Wildows Walanter Mult Stone CALENDAR VOLUNTEES WOULDNESS WHERCHE MUTRO! LOGOUT	
Click on MY TRIPS (by the red arrow) located near the top of the screen just below the "Welcome Volunteer & Your Name"	Event Calendar & Volunteer Sch september 2016 september 2016 de la Le Mar Ann Mar Ann Abn Ann Sen Og Under Construction - We should be ready by #1-16' Bass Master To Volunteer for a trip simply first the reity would like to be on. Note the positions and whether they are filled or not. The code is a higher (Captain Grow Crew) when "F" means position with the be on. Note the positions and whether they are filled or not. The code is a higher (Captain Grow Crew) when "F" means position with the No. Note the positions and whether they are filled or not. The code is a higher (Captain and Crew 2). Note live on as set to trip; you are scheduled for by clicking on the My Trips land. Self-Time Add Times http://doi.org/10.1001/	
	Sum Main. Tue Videl Thin Fri Sat	
	04 100-00-127-00-05 90 00 12-00-017-00-01 10 100-00-12-00-01 100-00-12-00-00-00-12-00-00-00-12-00-00-12-00-00-12-00-00-12-00-00-12-00-00-12-00-00-12-00-00-12-00-00-12-00-00-12-00-00-12-00-00-12-00-00-00-00-00-00-00-00-00-00-00-00-00	
	11 12 13 13 14 15 16 17 18 100 17 18 100 17 18 100 17 18 100 17 18 100 18 18 18 18 18 18 18 18 18 18 18 18 18	
	15 19 20-00 20 20 21 22 23 24 24 25-00 25-	
	200-00- 120-00-00- 120-00- 120-00- 120-00- 120-00- 120-00- 120-00- 120-00- 120	
All of your Trips are now displayed in list mode.	Let's Go Fishing - Eden Prairie Test Chapter	
To return to the Volunteer Calendar view, Click on VOLUNTEER	CALENDAR VOLUNTEER LOS PICTURES IN PROFILE IN THE PROFILE IN SERVICE IN PROFILE IN SERVICE IN PROFILE IN SERVICE IN PROFILE IN SERVICE IN SER	
Whenever you are done using the system, click LOGOUT	Let's Go Fishing - Eden Prairie Test Chapter Wikkome - Waldener Mat Street CALENDAR VOLUNTEER VOLUNTEERLIST PICTURES MY PROFILE MY TRPS LOGGUT	
	SELECT * FROM calendar grams WHERE (cal captain = 100.55 cal crew j = 10075) E = 10025	